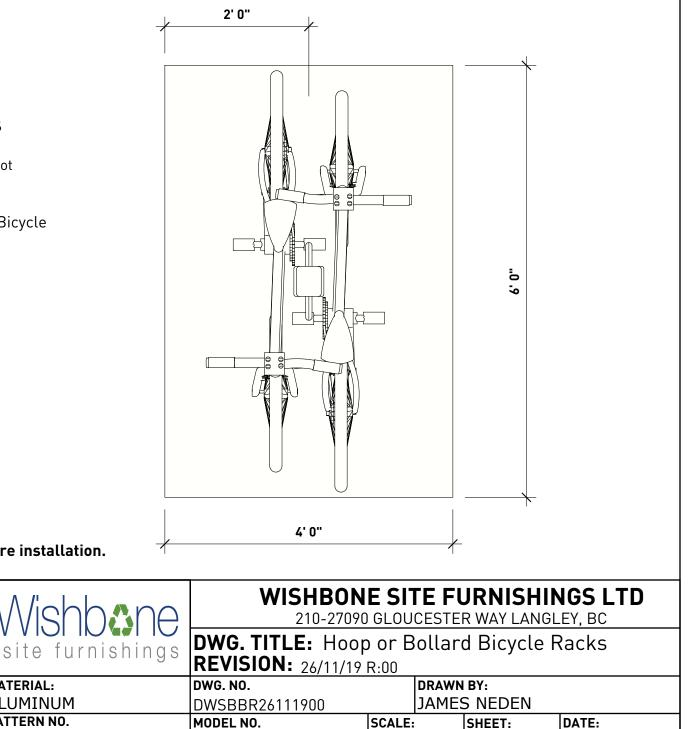
## Hoop or Bollard Bicycle Racks

Installing these racks requires a 4 foot by 6 foot area to ensure cyclists can move their bikes to and from the rack without coming into contact with obstacles. - City of Vancouver Bicycle Parking Standards and Guidelines



1:16

1 OF 3

26 NOV 19

Please contact your local government before installation.

MATERIAL:

N/A

ALUMINUM

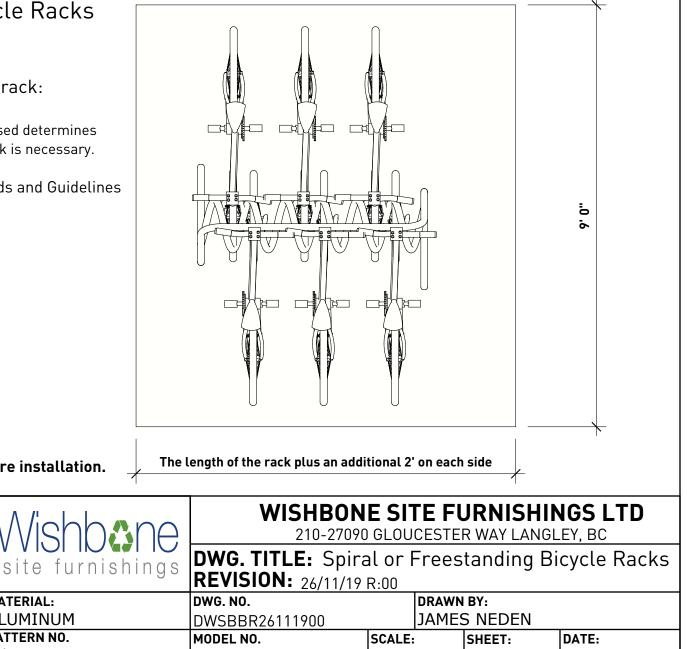
PATTERN NO.

## Spiral or Freestanding Bicycle Racks

Bicycles parked on both sides of the rack:

Whether one or both sides of the rack well be used determines what amount of clearance space around the rack is necessary.

- City of Vancouver Bicycle Parking Standards and Guidelines



1.16

0F 3

26 NOV 19

Please contact your local government before installation.

MATERIAL:

ALUMINUM

PATTERN NO.

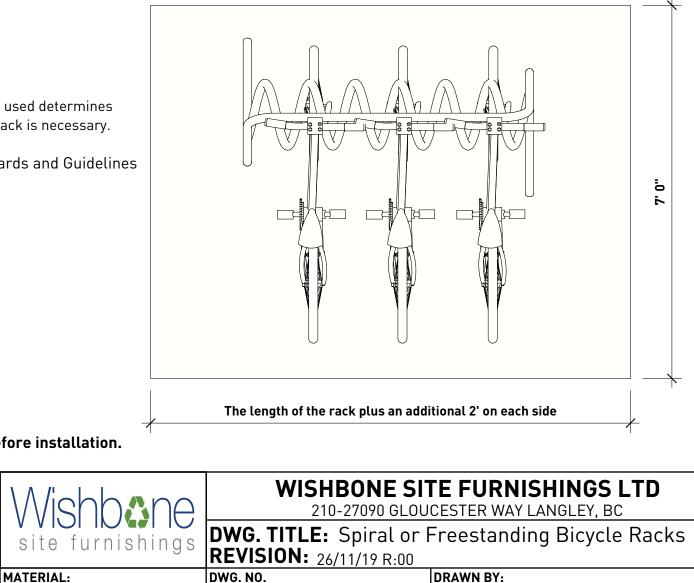
N/A

## Spiral or Freestanding Bicycle Racks

Bicycles on one side of the rack:

Whether one or both sides of the rack well be used determines what amount of clearance space around the rack is necessary.

- City of Vancouver Bicycle Parking Standards and Guidelines



Please contact your local government before installation.

ALUMINUM PATTERN NO. N/A	DWSBBR26111900 MODEL NO.	<b>SCALE:</b> 1:16	JAMES NEDEN SHEET: 1 OF 3	<b>DATE:</b> 26 NOV 19
	DWG. NO.		DRAWN BY:	
	nishings DWG. TITLE: Spiral or Freestanding Bicycle Racks REVISION: 26/11/19 R:00			
	VVSI O 210-27090 GLOUCESTER WAY LANGLEY, BC			